$60 \times 30 \times 22 \frac{3}{4}$  inches





### FEATURES ~

- Deep, ergonomic bathing well
- Extended skirt for above-floor plumbing
- Stepped integral 3T flange
- Pre-leveled support base
- Slip resistant floor
- Premium cast acrylic surface
- Limited lifetime warranty

## **AVAILABLE SYSTEMS**

#### **AIR BATH**



- Perimeter air injectors
- Variable speed heated-air blower
- Automated purge and dry system
- Electronic control with wave and pulse features
- LED Chromatherapy

# HOTSOAK



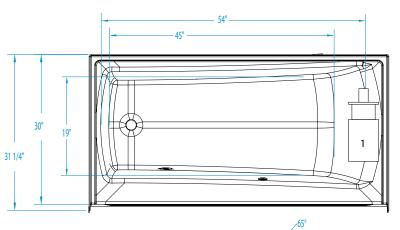
- 2 low-profile circulation portals
- 1.5 kW inline maintenance heater
- Ultra-quiet low flow circulation pump
- Electronic one-touch on/off control
- Heat-bent rigid PVC piping

### DRIFTBATH 📚



- Quiet, energy-efficient .75 hp pump with integrated heat-transfer
- Electronic control
- 4 high-intensity LED Chromatherapy
- Available in White or Biscuit



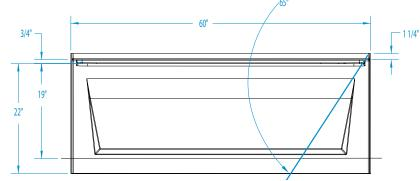


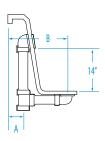
# Ellis 6030S

Formerly Serenity 48

 $60 \times 30 \times 22 \%$  inches

Note: Drop-in Serenity models feature a pre-leveled support base.





FEATURES Dimensional Tolerance ± 3/8". Dimensions needed for site preparation should be measured from the unit. Manufacturer assumes no responsibility for preparatory work.

Type and Model #	Material	System	Powered By	Heater	Controls	Drain	Pkg. Wt. lbs
Soaker #W48AIR6030TO	Cast Acrylic	-	_	-	=	LH or RH	120
Hotsoak #W48AIR6030HS	Cast Acrylic	Water circulation	Pump	1.5 kW Inline maintenance	Electronic	LH or RH	150
DriftBath #W48AIR6030DB	Cast Acrylic	Water circulation	Pump	Integrated	Electronic	LH or RH	161
Air Bath #VV48AIR6030	Cast Acrylic	Air injection	Variable speed blower	Integrated	Electronic	LH or RH	150

#### **DIMENSIONS** inches

Width	Depth	Height	Skirt
Inches	Inches	Inches	Height
60	31 1/4 / 30	24 ½ / 22 ¾	

#### PLUMBING DIMENSIONS inches

А	В	<b>Drain</b> to Overflow	Drain Diameter / Clearance	
1 1/2	8 ½	14	2 / 3 1/4	

#### NOTES:

1) Where applicable, utilize cut-out templates packed with unit for deck cutouts.

2) 16 x 16 minimum access required at pump/blower location(s).

3) If a (3T) tiling flange is selected, then the keypad is located opposite of the flange.

#### SUMP DATA inches

Capacity to Overflow	Capacity to Min. Operating		WIDTH @ centerline		DEPTH @ centerline	
gal	Capacity —	Тор	Bottom	Тор	Bottom	
55	30	54	45	22	19	

#### **ELECTRICAL DATA**

Component	Specification	Requirement	
Pump (HotSoak)	1/15 HP; 1.3 AMP; 120V	20 AMP; 120V, separate circuit; Class A GFCI	
Heater (HotSoak)	1.5 kW; 12 AMP; 120V		
Pump (DriftBath)	3/4 HP; 8.8 AMP; 120V	15 AMP; 120V, separate circuit; Class A GFCI	
Heated Blower (Air Bath)	10.5 AMP; 120V	15 AMP; 120V, separate circuit; Class A GFCI	

Each Serenity air bath is equipped with an air heating system to raise the temperature of the air entering the bath. This air temperature will be lower than the bathing temperature of the water, but will help reduce rapid decrease in water temperature. In addition, the air coming from the air jets will feel cool against the skin. This system does not heat the water.

Rev. 04.05.21